

F:\DWG\MISC\MKTG\TFC-1XX-XX-D-XX-MKT.SLDDRW



PROPRIETARY INFORMATION AND ALL DESIGN,
MANUFACTURING, REPRODUCTION, LEE, PATENT RIGHTS
AND SALES RIGHTS ARE EXPRESSLY RESERVED BY SAMTEC,
INC. THIS DOLUMENT SHALL NOT BE ESTO. SEQ. IN WHOMEN
OR PART, TO ANY UNAUTH-HOUSED PRESON OR ENTITY NOR
PROJECT IN ANY MANNER WITHOUT THE EXPRESS
WRITTEN CONSENSOR OF SAMTEC, INC.
WRITTEN CONSENSOR OF SAMTEC, INC.

DO NOT SCALE DRAWING

SHEET SCALE: 2:1

samtec

520 PARK EAST BLVD, NEW ALBANY, IN 47150 PHONE: 812-944-6733 FAX: 812-948-5047 e-Mail info@SAMTEC.com code 55322

DESCRIPTION:

.050 X .050 TERMINAL STRIP

DWG. NO.

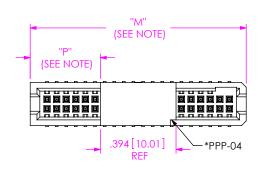
TFC-1XX-XX-XX-D-XX

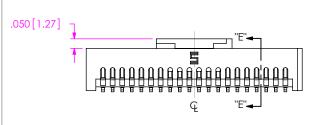
BY: BRATCHER 05/25/2001 SHEET 2 OF 4

REVISION AL

TABLE 1									
LEAD STYLE	BODY	"A"	TERMINAL 1	TERMINAL 2	"C"	"D"	"E"	"F"	"J"
-01	TFM-XX-D-01-XX	.2200 [5.588]	T-1R16-01-XX-2	N/A	.428 [10.87]	.131 [3.33]	.303 [7.70]	.078 [1.98]	N/A
-11	TFM-XX-D-02-XX	.2900 [7.366]	T-1R20-03-XX	N/A	.645 [16.38]	.139 [3.53]	.375 [9.53]	.080 [2.03]	N/A
-21	TFM-XX-D-03-XX	.3600 [9.144]	T-1R20-04-XX	N/A	.645 [16.38]	.139 [3.53]	N/A	.080 [2.03]	N/A
-31	TFM-XX-D-04-XX	.4350 [11.049]	T-1R20-02-XX	N/A	.645 [16.38]	.139 [3.53]	.520 [13.21]	.080 [2.03]	N/A
-02	TFM-XX-D-01-XX	.2200 [5.588]	T-1R16-01-XX-2	N/A	.428 [10.87]	.131 [3.33]	.231 [5.87]	N/A	.226 [5.74]
-12	TFM-XX-D-02-XX	.2900 [7.366]	T-1R20-03-XX	N/A	.645 [16.38]	.139 [3.53]	.301 [7.65]	N/A	.296 [7.52]
-22	TFM-XX-D-03-XX	.3600 [9.144]	T-1R20-04-XX	N/A	.645 [16.38]	.139 [3.53]	.371 [9.42]	N/A	.366 [9.30]
-32	TFM-XX-D-04-XX	.4350 [11.049]	T-1R20-02-XX	N/A	.645 [16.38]	.139 [3.53]	.446 [11.33]	N/A	.441 [11.20]
-01-RA	TFM-XX-D-01-XX	.2200 [5.588]	T-1R16-02-XX	T-1R16-03-XX	N/A	.142 [3.61]	N/A	N/A	N/A

(EITHER DIRECTION)



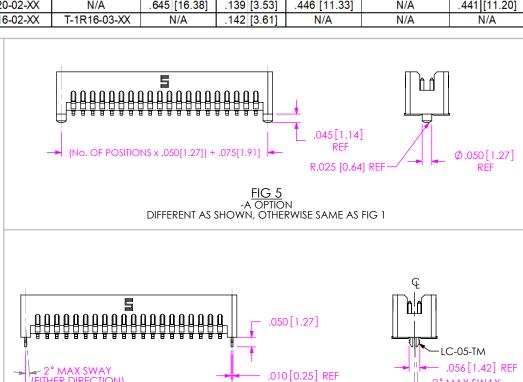


.225 [5.72] SECTION "E"-"E"

NOTE: "M" = (No. OF POS X .050[1.27]) + .125[3.18] (REF) "P" = {("M" - .394[10.01]) /2} \pm .020[.51]

* NOTCH ON PAD TO BE ON SAME END AS THE NOTCH IN THE TFM BODY

> <u>FIG 7</u> -P OPTION
> DIFFERENT AS SHOWN, OTHERWISE SAME AS FIG 1
> (PAD TO BE POSITIONED ON CL AS SHOWN)





F:\DWG\MISC\MKTG\TFC-1XX-XX-XX-D-XX-MKT.SLDDRW

2° MAX SWAY (EITHER DIRECTION)

PROPRIETARY NOTE THIS DOCUMENT CONTAINS CONFIDENTIAL AND

PROPRIETARY INFORMATION AND ALL DESIGN, MANUFACTURING, REPRODUCTION, USE, PATENT RIGHTS AND SALES RIGHTS ARE EXPRESSLY RESERVED BY SAMTEC, INC. THIS DOCUMENT SHALL NOT BE DISCLOSED, IN WHOLE OR PART, TO ANY UNAUTHORIZED PERSON OR ENTITY NOR REPRODUCED, TRANSFERRED OR INCORPORATED IN ANY WRITTEN CONSENT OF SAMTEC, INC.

DO NOT SCALE DRAWING



 \leftarrow ((No. OF POSITIONS x .050[1.27]) + .075[1.91])±.002[0.05]

520 PARK EAST BLVD, NEW ALBANY, IN 47150 PHONE: 812-944-6733 FAX: 812-948-5047 e-Mail info@SAMTEC.com code 55322

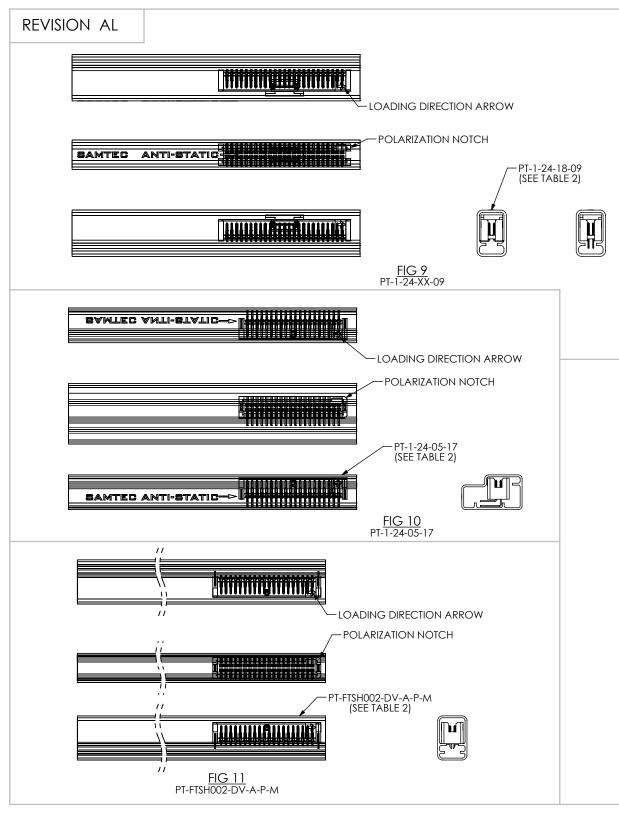
DESCRIPTION:

.050 X .050 TERMINAL STRIP

DWG. NO. TFC-1XX-XX-XX-D-XX

BY: BRATCHER 05/25/2001 SHEET 3 OF 4

SHEET SCALE: 2:1



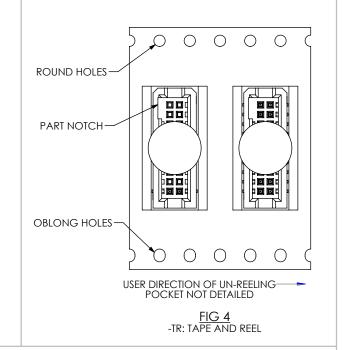


TABLE 2							
LEAD STYLE	OPTION	TUBE	PLUG				
01	-K, -LC-K, -LC-P, -A-P, -A-K, -P, -WT-P	PT-1-24-18-09	TP-09				
-01	BLANK, -A, -LC, -WT	PT-FTSH002-DV-A-P-M	TP-03				
-01-RA	ANY	PT-1-24-5-17	TP-07				
-11	BLANK, -A, -A-K, -LC, -LC-K, -K	PT-1-24-18-09	TP-09				
-11	-A-P, -LC-P, -P	PT-1-24-20-09	TP-07				
-21	BLANK, -A-P, -LC-P, -P	PT-1-24-05-09	TP-07				
-21	-A, -A-K, -LC, -LC-K, -K	PT-1-24-20-09	TP-07				
-31	BLANK, -A, -LC	PT-1-24-05-09	TP-07				
-21	-A-K, -LC-K, -K, -A-P, -LC-P, -P	PT-1-24-02-09	TP-07				
02	BLANK, -A, -A-K, -LC	PT-FTSH002-DV-A-P-M	TP-03				
-02	-LC-K, -K, -A-P, -LC-P, -P	PT-1-24-18-09 PT-FTSH002-DV-A-P-M PT-1-24-5-17 PT-1-24-18-09 PT-1-24-20-09 PT-1-24-05-09 PT-1-24-05-09 PT-1-24-05-09 PT-1-24-05-09 PT-1-24-05-09	TP-09				
-12	ANY	PT-1-24-04-09	TP-07				
-22	BLANK, -A, -A-K, -LC, -LC-K, -K	PT-1-24-04-09	TP-07				
-22	-A-P, -LC-P, -P	PT-1-24-05-09	TP-07				
-32	ANY	PT-1-24-02-09	TP-07				

NOTE:

PARTS TO BE PACKAGED WITH THE LOADING DIRECTION ARROW POINTED IN SAME DIRECTION AS THE ARROW ON TUBE.

F:\DWG\MISC\MKTG\TFC-1XX-XX-D-XX-MKT.SLDDRW

PROPRIETARY NOTE

THIS DOCUMENT CONTAINS CONFIDENTIAL AND PROPRIETARY INFORMATION AND ALL DESIGN, MANUFACTURING, REPRODUCTION, USE, PATENT RIGHTS AND SALES RIGHTS ARE EXPRESSLY RESERVED BY SAMTEC, INC. THIS DOCUMENT SHALL NOT BE DISCLOSED, IN WHOLE OR PART, TO ANY UNAUTHORIZED PERSON OR ENTITY NOR REPRODUCED TRANSFERRED OR INCORPORATED IN ANY OTHER PROJECT IN ANY MANNER WITHOUT THE EXPRESS WRITTEN CONSENT OF SAMTEC, INC.

DO NOT SCALE DRAWING

SHEET SCALE: 2:1



520 PARK EAST BLVD, NEW ALBANY, IN 47150 PHONE: 812-944-6733 FAX: 812-948-5047 e-Mail info@SAMTEC.com

DESCRIPTION:

.050 X .050 TERMINAL STRIP

TFC-1XX-XX-XX-D-XX

BY: BRATCHER 05/25/2001 | SHEET 4 OF 4