

Features

- Thick film technology
- Power rating of 0.25, 0.5 or 1 watt at 70 °C
- Low resistance value available
- RoHS compliant*

Applications

- Current sensing
- Power supplies
- Stepper motor drives
- Snubber resistor for flyback power supplies

CRM0805/1206/2010 High Power Current Sense Chip Resistors

Electrical Characteristics

	Γ			
Characteristic	Model CRM0805	Model CRM1206	Model CRM2010	
Power Rating @ 70 °C	0.25 W	0.5 W	1 W	
Operating Temperature Range	-55 °C to +155 °C			
Derated to Zero Load at		+155 °C		
Maximum Working Voltage 47 mohms to 910 mohms 1 ohm to 1 megohm	551 mV 150 V	675 mV 200 V	954 mV 200 V	
Insulation Resistance	>1000 megohms			
Resistance Range	47 mohms to 910 mohms (±1 % and ±5 %, E24 Series) 1 ohm to 1 megohm (±1 %, E96 & E24 Series) 0 ohm, 1 ohm to 1 megohm (±5 %, E24 Series)			
Resistance Tolerance	±1 %, ±5 %			
Temperature Coefficient				
47 mohms to 91 mohms (±1 % and ±5 %, E24 Series)	±100 ppm	±100 ppm	±100 ppm	
100 mohms to 910 mohms (±1 % and ±5 %, E24 Series)	±100 ppm	±100 ppm	±100 ppm	
1 ohm to 9.76 ohms (±1 %, E96 & E24 Series)	±150 ppm/ ±200 ppm	±100 ppm/ ±200 ppm	±100 ppm/ ±200 ppm	
10 ohms to 1 megohm (±1 %, E96 & E24 Series)	±100 ppm	±100 ppm	±100 ppm	
1 ohm to 1 megohm (±5 %, E24 Series)	±200 ppm	±200 ppm	±200 ppm	
Zero Ohm Jumper <0.02 ohm ⁽¹⁾ Maximum Rated Current	4 A	4 A	6 A	

General Information

Bourns® CRM Series are thick film chip resistors with high power ratings making them suitable for different applications in power supply circuits including current sensing and current limiting.

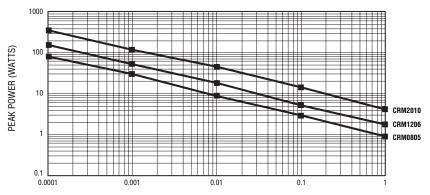
Characteristic Data

Test	∆R Max.
Load Life (1000 hours)	
Rated Voltage @ 70 °C	
(1.5 hrs. on, 0.5 hrs. off)	
1 % Tolerance	< 1 %
5 % Tolerance	< 3 %
Short Term Overload	
(5 X Rated Power for 5 sec.)	
1 % Tolerance	< 1 %
5 % Tolerance	< 2 %
Thermal Shock	
(5 Cycles: -55 °C/30 min.;	
+25 °C/2-3 min.; +155 °C/	
30 min.; +25 °C/2-3 min.)	
1 % Tolerance	< 0.5 %
5 % Tolerance	<1%

For Standard Values Used in Capacitors, Inductors and Resistors, click here.

Exceptions:

Pulse Load Characteristics



PULSE DURATION (SEC.)



WARNING Cancer and Reproductive Harm - www.P65Warnings.ca.gov

*RoHS Directive 2002/95/EC Jan. 27, 2003 including annex and RoHS Recast 2011/65/EU June 8, 2011.

Specifications are subject to change without notice.

Users should verify actual device performance in their specific applications.

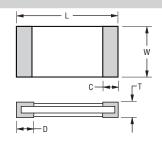
The products described herein and this document are subject to specific legal disclaimers as set forth on the last page of this document, and at www.bourns.com/docs/legal/disclaimer.pdf.

⁽¹⁾ Jumper (0 ohms): Temperature coefficient is not applicable.

CRM0805/1206/2010 High Power Current Sense Chip Resistors

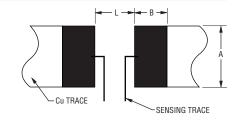
Product Dimensions

Model	L	W	С	D	Т
CRM0805	2.00 ± 0.15	1.20 ± 0.15	0.40 ± 0.20	0.40 ± 0.20	0.50 ± 0.10
01 11110000	(0.079 ± 0.006)	(0.047 ± 0.006)	(0.016 ± 0.008)	(0.016 ± 0.008)	(0.020 ± 0.04)
CRM1206	3.10 ± 0.15	1.60 ± 0.15	0.50 ± 0.25	0.50 ± 0.25	0.55 ± 0.10
OTHVITZOO	(0.122 ± 0.006)	(0.063 ± 0.006)	(0.020 ± 0.010)	(0.020 ± 0.010)	(0.022 ± 0.004)
CRM2010	5.00 ± 0.20	2.50 ± 0.20	0.60 ± 0.25	0.60 ± 0.25	0.60 ± 0.10
OTTIVIZOTO	(0.197 ± 0.008)	(0.098 ± 0.008)	(0.024 ± 0.010)	(0.024 ± 0.010)	(0.024 ± 0.004)



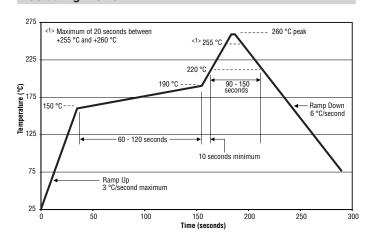
Recommended Solder Pad Layout

Model	Α	В	L
CRM0805	1.3	1.15	1.2
	(0.051)	(0.045)	(0.047)
CRM1206	1.8	1.3	<u>2.1</u>
	(0.071)	(0.051)	(0.083)
CRM2010	3.0	1.5	3.8
	(0.118)	(0.059)	(0.149)

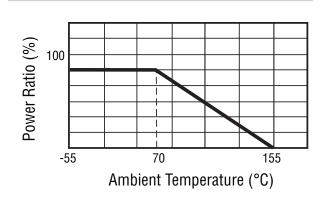


DIMENSIONS: (INCHES)

Soldering Profile



Derating Curve



CRM0805/1206/2010 High Power Current Sense Chip Resistors



How to Order					
	CRM	2010	- F X	- R100	EL
Model					
(CRM = Precision Chip Resistor)					
Size					
0805 = 0805 Size 1206 = 1206 Size 2010 = 2010 Size					
Resistance Tolerance					
• F = ±1 %					
• J = ±5 %					
TCR (PPM/°C - See Electrical Characteristics chart)					
• W = ±200 PPM/°C					
• Z = ±150 PPM/°C • X = ±100 PPM/°C					
• X = ±100 PPW/C					
Resistance Value					
• 1 % or 5 % Tolerance: R <1 ohm)				
 1% Tolerance: <100 ohms	252 = 8.	2.5K ohm	ns)		
 5% Tolerance: <10 ohms	= 470K	ohms)			
Packaging —					
• E = 5,000 pieces on 180 mm (7 inch) reel - CRM0805, CRM1206 4,000 pieces on 180 mm (7 inch) reel - CRM2010					
Termination					
 LF = Tin-plated (RoHS Compliant) 					

180 +0/-3 (7.09 +0/-0.118) DIA.

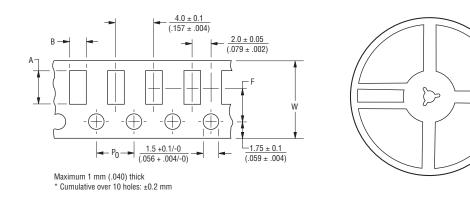
60.0 (2.362) MIN. DIA.

 $\underbrace{\frac{13.0 \pm 1.0}{(0.512 \pm 0.039)}}_{\text{DIA.}}$

15.4 ± 2.0

 $\frac{(0.606 \pm 0.079)}{(0.512 \pm 0.039)}$

Packaging Dimensions (Conforms to EIA RS-481A)



Model	Α	В	F	W
CRM0805	$\frac{2.40 \pm 0.20}{(0.094 \pm 0.008)}$	$\frac{1.65 \pm 0.20}{(0.065 \pm 0.008)}$	$\frac{3.50 \pm 0.05}{(0.138 \pm 0.002)}$	$\frac{8.00 \pm 0.30}{(0.315 \pm 0.012)}$
CRM1206	$\frac{3.57 \pm 0.20}{(0.141 \pm 0.008)}$	$\frac{2.00 \pm 0.20}{(0.079 \pm 0.008)}$	$\frac{3.50 \pm 0.05}{(0.138 \pm 0.002)}$	$\frac{8.00 \pm 0.30}{(0.315 \pm 0.012)}$
CRM2010	$\frac{5.50 \pm 0.20}{(0.217 \pm 0.008)}$	$\frac{2.80 \pm 0.20}{(0.110 \pm 0.008)}$	$\frac{5.50 \pm 0.05}{(0.217 \pm 0.002)}$	$\frac{12.00 \pm 0.30}{(0.472 \pm 0.012)}$

DIMENSIONS: $\frac{MM}{(INCHES)}$

Legal Disclaimer Notice



This legal disclaimer applies to purchasers and users of Bourns® products manufactured by or on behalf of Bourns, Inc. and its affiliates (collectively, "Bourns").

Unless otherwise expressly indicated in writing, Bourns® products and data sheets relating thereto are subject to change without notice. Users should check for and obtain the latest relevant information and verify that such information is current and complete before placing orders for Bourns® products.

The characteristics and parameters of a Bourns® product set forth in its data sheet are based on laboratory conditions, and statements regarding the suitability of products for certain types of applications are based on Bourns' knowledge of typical requirements in generic applications. The characteristics and parameters of a Bourns® product in a user application may vary from the data sheet characteristics and parameters due to (i) the combination of the Bourns® product with other components in the user's application, or (ii) the environment of the user application itself. The characteristics and parameters of a Bourns® product also can and do vary in different applications and actual performance may vary over time. Users should always verify the actual performance of the Bourns® product in their specific devices and applications, and make their own independent judgments regarding the amount of additional test margin to design into their device or application to compensate for differences between laboratory and real world conditions.

Unless Bourns has explicitly designated an individual Bourns® product as meeting the requirements of a particular industry standard (e.g., ISO/TS 16949) or a particular qualification (e.g., UL listed or recognized), Bourns is not responsible for any failure of an individual Bourns® product to meet the requirements of such industry standard or particular qualification. Users of Bourns® products are responsible for ensuring compliance with safety-related requirements and standards applicable to their devices or applications.

Bourns® products are not recommended, authorized or intended for use in nuclear, lifesaving, life-critical or life-sustaining applications, nor in any other applications where failure or malfunction may result in personal injury, death, or severe property or environmental damage. Unless expressly and specifically approved in writing by two authorized Bourns representatives on a case-by-case basis, use of any Bourns® products in such unauthorized applications might not be safe and thus is at the user's sole risk. Life-critical applications include devices identified by the U.S. Food and Drug Administration as Class III devices and generally equivalent classifications outside of the United States.

Bourns expressly identifies those Bourns® standard products that are suitable for use in automotive applications on such products' data sheets in the section entitled "Applications." Unless expressly and specifically approved in writing by two authorized Bourns representatives on a case-by-case basis, use of any other Bourns® standard products in an automotive application might not be safe and thus is not recommended, authorized or intended and is at the user's sole risk. If Bourns expressly identifies a sub-category of automotive application in the data sheet for its standard products (such as infotainment or lighting), such identification means that Bourns has reviewed its standard product and has determined that if such Bourns® standard product is considered for potential use in automotive applications, it should only be used in such sub-category of automotive applications. Any reference to Bourns® standard product in the data sheet as compliant with the AEC-Q standard or "automotive grade" does not by itself mean that Bourns has approved such product for use in an automotive application.

Bourns® standard products are not tested to comply with United States Federal Aviation Administration standards generally or any other generally equivalent governmental organization standard applicable to products designed or manufactured for use in aircraft or space applications. Bourns expressly identifies Bourns® standard products that are suitable for use in aircraft or space applications on such products' data sheets in the section entitled "Applications." Unless expressly and specifically approved in writing by two authorized Bourns representatives on a case-by-case basis, use of any other Bourns® standard product in an aircraft or space application might not be safe and thus is not recommended, authorized or intended and is at the user's sole risk.

The use and level of testing applicable to Bourns® custom products shall be negotiated on a case-by-case basis by Bourns and the user for which such Bourns® custom products are specially designed. Absent a written agreement between Bourns and the user regarding the use and level of such testing, the above provisions applicable to Bourns® standard products shall also apply to such Bourns® custom products.

Users shall not sell, transfer, export or re-export any Bourns® products or technology for use in activities which involve the design, development, production, use or stockpiling of nuclear, chemical or biological weapons or missiles, nor shall they use Bourns® products or technology in any facility which engages in activities relating to such devices. The foregoing restrictions apply to all uses and applications that violate national or international prohibitions, including embargos or international regulations. Further, Bourns® products and Bourns technology and technical data may not under any circumstance be exported or re-exported to countries subject to international sanctions or embargoes. Bourns® products may not, without prior authorization from Bourns and/or the U.S. Government, be resold, transferred, or re-exported to any party not eligible to receive U.S. commodities, software, and technical data.

To the maximum extent permitted by applicable law, Bourns disclaims (i) any and all liability for special, punitive, consequential, incidental or indirect damages or lost revenues or lost profits, and (ii) any and all implied warranties, including implied warranties of fitness for particular purpose, non-infringement and merchantability.

For your convenience, copies of this Legal Disclaimer Notice with German, Spanish, Japanese, Traditional Chinese and Simplified Chinese bilingual versions are available at:

Web Page: http://www.bourns.com/legal/disclaimers-terms-and-policies

PDF: http://www.bourns.com/docs/Legal/disclaimer.pdf